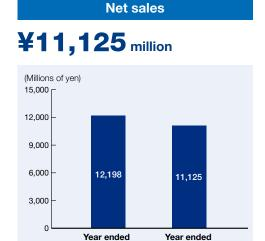
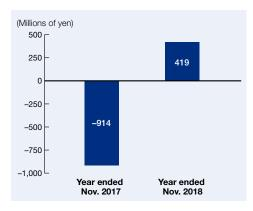


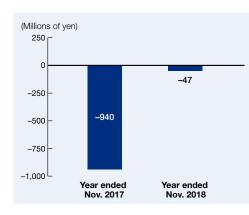
Financial Highlights



Operating profit (loss) ¥419 million



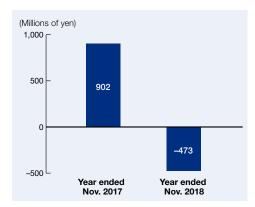
Ordinary loss



Profit (loss) attributable to owners of parent

🔨 🧮 🗖 07 🗖

¥-473 million

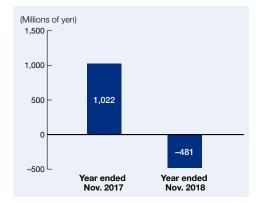


Comprehensive income (loss)

Nov. 2018

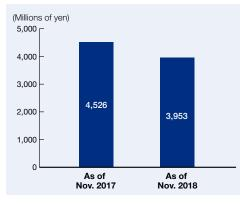
Nov. 2017



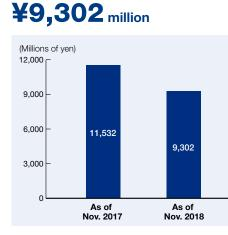


Net assets

¥3,953 million



Total assets



Net income (loss) per share

¥-31.82

